Last Updated: 06/02/2022

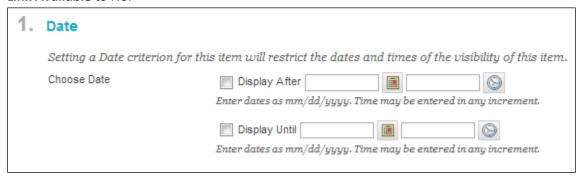


## **Blackboard Learn**

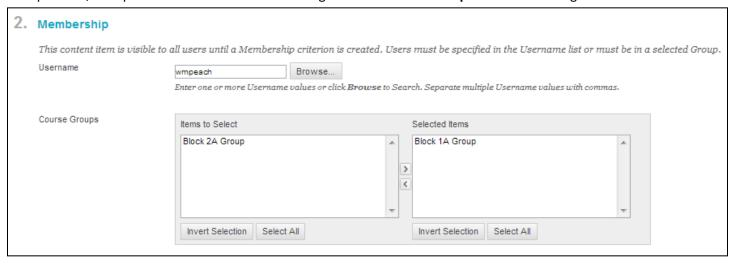
## **Adaptive Release Settings**

Note: Some of the settings in **Test Options** are self-explanatory or may have a description of settings. Additional information is provided for some options that may not be apparent.

**Display After** and **Display Until**: Default is unchecked. This setting limits the availability of a test to a certain span of time. If left unchecked, it will always show under Tests and Assignments unless the test is hidden by setting **Make the Link Available** to No.



**Username** or **Course Groups** can be used to specify those who should have access to the Test or Assignment. If left clear, all students will have access. In the example below, *student wmpeach and Block 1A Group* have access. To give Group access, Groups must be built and student assigned in **Users and Groups** in Course Management.



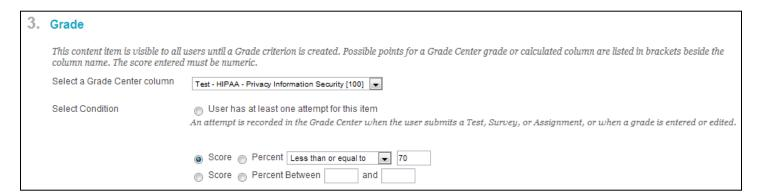
**Grade** can be set to apply Grading conditions that must be met before release of the Test or Assignment. The Default is **User has at least one attempt for this item**. Please note *content item is visible to all users until a Grade criterion is created. Possible points for a Grade Center grade or calculated column are listed in brackets beside the column name. The score entered must be numeric.* 

Academic Technology 1 of 2

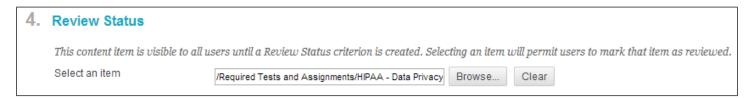
Last Updated: 06/02/2022



As an example, you can allow a student to do extra credit if they haven't met a certain grade on a test.



Review status forces students to review material and mark it as reviewed before continuing on.



Click Submit to apply changes.

Academic Technology 2 of 2