HIV/AIDS In Hispanics as Compared to the General Population of Massachusetts

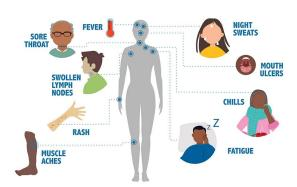
BACCMD/SEP 2023:

JADE OSHODI, TRISHA LARIOS, CASSANDRA TREVINO, ELIANNY LOPEZ, & LAISHAWN DUNCAN

HIV/AIDS

Science of HIV

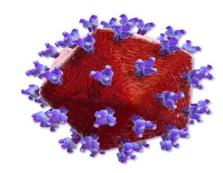
- ▶Infection that attacks the immune system
- ▶Targets white blood cells
 - ▶HIV cells attack and kill CD4 cells
- ▶Two types of HIV
 - ▶Acute
 - **▶**Chronic



Science of AIDS

- Chronic, life-threatening condition caused by HIV
- Typically takes 8-10 years for HIV to turn into AIDs
- Symptoms and illnesses are more severe



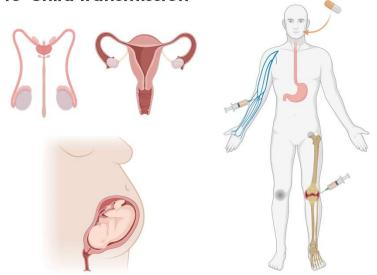


Human Immunodeficiency Virus (HIV)

Transmission of HIV/AIDS

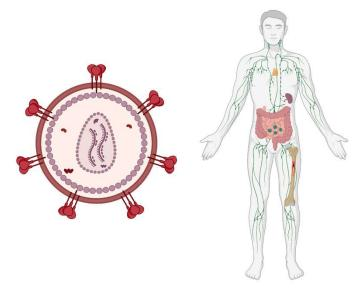
HIV

Most people get HIV through anal or vaginal sex, or sharing needles, syringes, or other drug injection equipment as well as motherto-child transmission



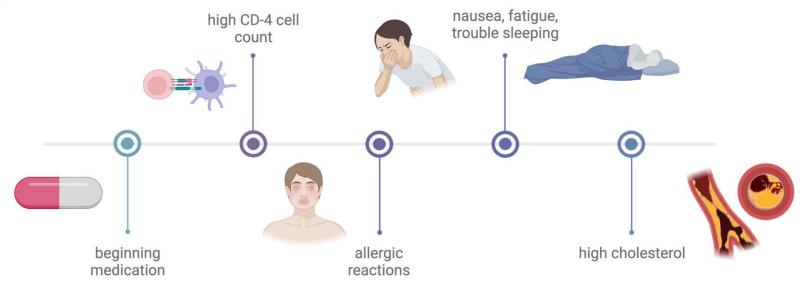
AIDS

➤ You can't "catch" AIDS, which stands for acquired immunodeficiency syndrome.



Side Effects of Treatment/Medication

- ▶ HIV medications help people with HIV lead longer, healthier lives. AIDS and HIV drug side effects are also common.
- ▶ These side effects **range in severity** from mild to life-threatening but can often be prevented or managed.



states/northeast/massachusetts/

General Population of Massachusetts

e-report-data-as-of-

10%

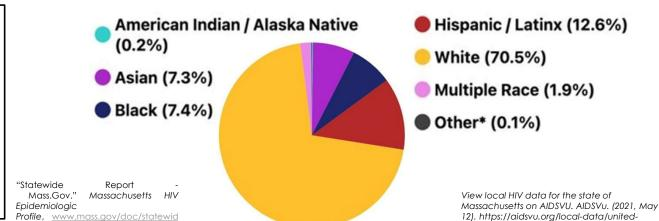
of Massachusettsans with HIV are unaware of their status, which means they aren't getting the HIV care they need.

"HIV Prevention: Massachusetts
- Centers for Disease Control
and Prevention." HIV
Prevention to End the HIV
Epidemic in the Unified States ,
www.cd.cayo/hiv/pdf/policies
/profiles/cdc-hiv-

Total Population

7,022,220

State Population by Race/Ethnicity



2018-2020

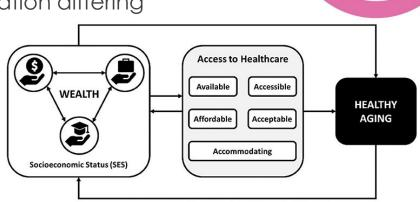
- •Boston 364 out of 100,000
- •Everett 23.2 out of 100,000
- •Lawrence 19.7 out of 100,000
- •Lowell 18.9 out of 100,000
- •Chelsea 18.9 out of 100,000
- Worcester 93 out of 100,000

What is a Health Disparity/Inequity?

According to the CDC, <u>health disparities</u> are "preventable differences in the burden of disease, injury, violence, or opportunities to achieve optimal health that are experienced by socially disadvantaged populations"

Socioeconomic factors impacting the Hispanic population differing from the general population include:

- Poverty
- Education
- Accessibility
- Economic Stability



McMaughan, Darcy Jones, et al. "Socioeconomic Status and Access to Healthcare: Interrelated Drivers for Healthy Aging." Frontiers, 15 May 2020, www.frontiersin.org/articles/10.3389/fpubh.2020.00231/full.

Counties

Suffolk, MA

Major Ethnic/Racial Group

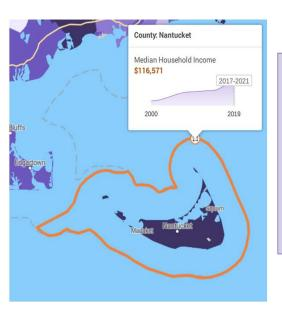
Percentages:

- 44.4% = White
- 33.3% = Hispanic

Most HIV Diagnosis from 2018-2021



"Dig Deeper." *PolicyMap*, www.policymap.com/newmaps#/. Accessed 20 June 2023.



"Dig Deeper." *PolicyMap*, www.policymap.com/newmaps#/. Accessed 20 June 2023.

Nantucket, MA

Major Ethnic/Racial Group Percentages:

- 84.0% = White
- 15.0% = Hispanic

Decrease HIV Diagnosis from 16% to 7%

Low-Income Communities

Residents in Low-Income communities are more prone to delay treatment

TABLE 2. Massachusetts cities/towns¹⁴ with the highest percentage of HIV diagnoses among Hispanic/Latino individuals, 2018–2020

	HIV Diagnoses Among Hispanic/Latino Individuals (N)	HIV Diagnoses Among Hispanic/Latino Individuals as Percent of Total HIV Diagnoses (%)
Massachusetts Total	438	27%
Top Cities/Towns		
Chelsea (Suffolk)	17	81%



Lack of Access to Care/Long Periods of Low-Income

=

Increased Risk of Infection for HIV

Cost and Accessibility of Treatment

\$1,800-\$4,500 per month throughout a person's lifetime

- Medication Costs
 - > \$30 -\$9,000 a month
 - ► Rilpivirine (Edurant) \$1,320
 - ► Emtricitabine/Tenofovir Alafenamide (Descovy) \$2,530
 - ► Tenofovir Alafenamide Fumarate (Vemlidy) \$1,269
- ▶ Hispanic Median income
 - ▶ Nantucket \$108,000
 - ► Suffolk \$50,000



Massachusettsans

with HIV will face an average lifetime cost of

\$510,000

to treat their infection (2020 dollars).

"The Earlier The Better" - Public Education

Nantucket

- "N/A of students are eligible to participate in the federal free and reduced-price meal program"
- "Spends \$23,729 per student each year."
- "Spends \$14,495.8 million on instruction"

Top three schools in the Nantucket:

- 1. Nantucket Highschool (9-12th grade)
- 2. Cyrus Pierce Middle school (6-8th grade)
- 3. Nantucket New School (k-8th grade)

Suffolk

- "Out of 117,000 people, 29.3% Hispanic are below the poverty Line"
- "Spends \$11,325 per student each year."
- "Spends \$7,131.4 million on instruction"

Top three schools in the Suffolk:

- 1. Boston Latin Schools (7-12th grade)
- 2. Boston Latin Academy (6-12th grade)
- 3. John D. Obryant (7-12th grade)

Lack of Education Poses Risk to Hispanic population

"Hispanic/Latino respondents were more likely to report **having sexual intercourse before age 13** than white (non-Hispanic) respondents."

Within <u>5-mile to 30-mile radius</u> there is...

- 1 Planned Parenthood in Suffolk County
- **0** Planned Parenthood in Nantucket County







Stigmatization/Misconception

According to the CDC,

► Stigmas:

- ▶ "Only a certain group of people can get HIV."
- ▶ "People deserve to get HIV because of their choices."

► Misconceptions:

- ▶ "Only spread through sexual intercourse"
- ▶ "I could tell if my partner was HIV-positive."
- ▶ "If I'm getting treatment, I can't spread the virus."
- ▶ "Now that I have HIV, I can't have kids."

Centers for Disease Control and Prevention. (2021, June 1). Facts about HIV stigma. Centers for Disease Control and Prevention. https://www.cdc.gov/hiv/basics/hiv-stigma/index.html





Possible Solutions



COST OF TREATMENT AND ACCESSIBILITY



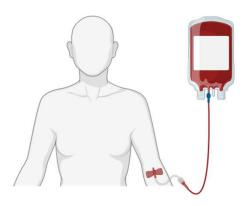
INTERVENTIONS FOR LOW-INCOME HOUSING



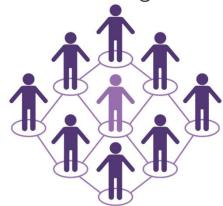
IMPROVING EDUCATION SYSTEMS

Solution: Cost of Treatment and Accessibility

- Publicly/State/Federal FundedCounseling, Testing & Referral Sites
 - Men used these sites more than women
 - Racial groups made up most individuals using these sites



- Health Insurance
 - Private, Medicare & Medicaid
- Socioeconomic Factors
 - ▶Interpreters/Workforce
 - ▶Services for immigrants and refugees



Solution: Low-Income Housing

A stable housing condition

Е

better access to care!

State funded rental assistance

"Section 8"

Seek out federally government programs dedicated to people with HIV/AIDS!

"the Housing Opportunities for Persons With AIDS (HOPWA) program"



Solution: Improved Education

- Establishing a mandate for schools by the 6th-grade
 - Students must have taken a sex education and drug awareness class
- Help lessen the stigma around the disease by <u>promoting awareness</u> through flyers and billboards
- Government programs => Educate the public on sex education

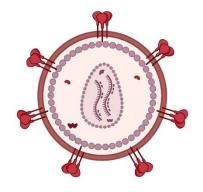




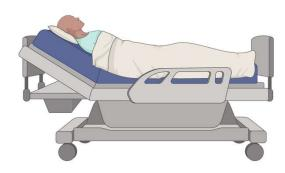


Conclusion

- ► Hispanic communities are disproportionally affected by HIV and AIDS compared to the general population
- Reasons for disparity (Low income and lack of education)
- Burdens once diagnosed (expensive treatment, stigma and side effects)
- Possible solutions...







References

- "CDC Bus Stop AD for HIV Testing." Mind Over Media, propaganda.mediaeducationlab.com/rate/cdc-bus-stop-ad-hiv-testing.
- "Facts about HIV Stigma." Centers for Disease Control and Prevention, 1 June 2021, www.cdc.gov/hiv/basics/hiv-stigma/index.html.
- "Health Disparities." Centers for Disease Control and Prevention,
 - 26 May 2023, www.cdc.gov/healthyyouth/disparities/index.htm#:~:text=Health%20disparities%20are%20preventable%20differences,youth%20health%20risk%20behaviors%20persist.
- "HIV and AIDS." World Health Organization, 2023, www.who.int/news-room/fact-sheets/detail/hiv-aids#:~:text=HIV%20is%20spread%20from%20the,with%20antiretroviral%20therapy%20(ART).
- "HIV/AIDS Awareness: The Stigma behind the Illness." Soma Tech Intl's Blog, 6 Dec. 2022, www.somatechnology.com/blog/trivia-tuesday/hiv-aids-awareness-the-stigma-behind-the-illness/.
- "HIV/AIDS." Mayo Clinic, 29 July 2022, www.mayoclinic.org/diseases-conditions/hiv-aids/symptoms-causes/syc-20373524.
- "How Much Does HIV Treatment Cost?" WebMD, www.webmd.com/hiv-aids/hiv-treatment-cost.
- "K-12 Schools in Suffolk County." Niche, www.niche.com/k12/search/best-schools/c/suffolk-county-ma/?gradeLevel=high&type=traditional.
- Massachusetts Integrated HIV/AIDS Prevention and Care Plan, www.mass.gov/doc/massachusetts-integrated-hiv-prevention-and-care-plan-2/download.
- McMaughan, Darcy Jones, et al. "Socioeconomic Status and Access to Healthcare: Interrelated Drivers for Healthy Aging." Frontiers, 15 May 2020, www.frontiersin.org/articles/10.3389/fpubh.2020.00231/full.
- Nall, Rachel. "How Much Does HIV Treatment Cost?" Healthline, 20 June 2022, www.healthline.com/health/hiv-aids/cost-of-treatment#current-drug-costs. Nantucket U.S. News Education, www.usnews.com/education/k12/massachusetts/districts/nantucket-111364.
- Parenthood, Planned. "Find A Health Center." Planned Parenthood, <u>www.plannedparenthood.org/health-center?location=suffolk%2C%2BMA&service=&channel=anv&distance=15&page=1.</u>
- "Policy Map." Umassmed, umassmed-policymap-com.umassmed.idm.oclc.org/newmaps#/.
- "Poverty Rate in Suffolk County, Massachusetts." 18.7% Poverty Rate in Suffolk County, Massachusetts, www.welfareinfo.org/poverty-rate/massachusetts/suffolk-county/.
- Suffolk City Public Schools U.S. News Education, www.usnews.com/education/k12/virginia/districts/suffolk-city-pblc-schs-103885. Accessed 14 June 2023.

References

"Suffolk County Massachusetts Demographics Data." Towncharts Demographics Data, www.towncharts.com/Massachusetts/Demographics/Suffolk-County-MA-Demographics-data.html.

View local HIV data for the state of Massachusetts on AIDSVU. AIDSVU. (2021, May 12). https://aidsvu.org/local-data/united-states/northeast/massachusetts/ "Economically Disadvantaged." Centers for Disease Control and Prevention, 11 Dec. 2019, https://aidsvu.org/local-data/united-states/northeast/massachusetts/

"HIV/AIDS and Socioeconomic Status." American Psychological Association, www.apa.org/pi/ses/resources/publications/hiv-aids.

"Statewide Report - Mass.Gov." Massachusetts HIV Epidemiologic Profile, www.mass.gov/doc/statewide-report-data-as-of-112022/download.

"Massachusetts HIV Epidemiologic Profile: Data as of 1/1/2022 ..." Massachusetts HIV Epidemiologic Profile, www.mass.gov/doc/racial-and-ethnic-minorities-data-as-of-112022-accessible-version/download.